IDP Entry-Fit™ Steel Door Frames

Accessories for Prefinished Steel Frames; Casing, Hardware, Hardware Reinforcements, Corner Seals, Pre-Hang Clip, Sills, Weatherstripping



IDP Inc 21300 W. 8 Mile Rd. Southfield, MI 48075 248-352-0044 www.idpframes.com

STEEL CASING and SNAP-ON CLIPS and CASING CORNER BRACKET

1. Powder coated to match frames for both standard and custom colors

All frames prepped for wood casing (supplied by others).

See Submittals Pg. 18 for Casing Details and Dimensions



Standard Steel Casing




Colonial Steel Casing

Snap-On Casing Spring Clips



Snap-On Casing Aluminum Clips (for Post Install)




Casing Corner Bracket




Casing Corner Bracket (Colonial)

FRAME HARDWARE

- 1. 2-3/4" Adjustable T-strike allows for field adjustment for optimal door operation
- Finishes available; Dull Brass, Brushed Nickel, Black Nickel (A,B and C)
- 3. Matching deadbolt plate
- 4. Optional prime painted deadbolt cover plate when no deadbolt is scheduled (D)
- 5. Deadbolt strike dust cover (J)











SURFACE MOUNTED HARDWARE REINFORCEMENTS

1. Regular Arm Closer Reinforcement where closure is mounted on the pull side of the door



- 1. Parallel Arm Closure Reinforcement where closure is mounted on push side of door
- 2. Rim Exit Reinforcement where Rim Mounted Strike is secured to latch jamb
- 3. Utilizes two sided tape for easy, permanent and secure mounting of hardware



PRE-HANG CLIP for KA SERIES FRAMES

- 1. Heavy duty clip provides for secure attachment of latch side of door to strike jamb
- 2. Helps to maintain margins thru installation of pre-hung door unit



CORNER SEALING PADS for KA SERIES FRAMES

- 1. Peal away non stick paper allows for easy installation of adhesive surface
- 2. Corner seals help to close gaps between door frame and weatherstrip and door edges for better sealing and water infiltration resistance

